New Caddy Cargo Brochure

Caddy Cargo



Introducing the new Caddy Cargo. A modern, capable and versatile van that's perfect for you and your business.

With innovative new technologies and workstation, it's made to keep up with your workload, so you can be ready for whatever comes next.

Forwhatever comes next

W

Caddy Cargo





Business-ready inside and out

running your business effectively.

More space

The Caddy Cargo has an impressive **payload capacity of** up to 718kg, including up to 100kg on the roof. It also has increased storage space and a load area with 6 lashing rings that help you do business seamlessly.

Light the way

Get used to safer, more comfortable driving with **powerful** halogen headlights with range control and daytime running lights, which are permanently switched on during driving, ensuring your safety. The Caddy Cargo uses interior energysaving LED technology to illuminate your entire load area, so you can see into every corner of your vehicle.

Easy access

The Caddy Cargo puts considered design into practice with convenient rear wing doors and side sliding doors.

Adjustable side mirrors

Electrically adjusted, side mirrors that keep your sights on the road.

The new Caddy Cargo's interior is designed to create a convenient and robust workstation that allows you to stay on the road while

The new Caddy Cargo's smart infotainment system keeps you connected and puts you in control.

App-Connect (optional)

App-Connect allows you to conveniently use selected apps, content, or take calls from your smartphone at the touch of a button. Content is transmitted to the display screen and can be comfortably and clearly controlled within your line of vision.

Infotainment at your fingertips

The Caddy Cargo's smart infotainment system gives you control of your drive. Access all your infotainment through a multifunction steering wheel and control the Composition Audio 16.51 cm (6.5-inch) colour touchscreen radio. Comes standard with 2 speakers and USB type C socket.

Connected **technology**





Every drive you take is more protected than ever with our most advanced driving innovations.

Driver assistance

The Caddy Cargo makes driving comfortable and safe with optional Cruise Control and optional Park Distance Control with rear-view camera that uses parking sensors to monitor the vehicle's sides to alert you if you're getting too close.

Electronic Parking Brake (E-brake) and Auto-hold

The Caddy Cargo uses both these brake technologies together for quick and easy parking. Auto-hold stops your car from accidentally rolling back or forward on a slope, while E-Brake lets you park quickly and easily.

Modular Transverse Matrix (MQB)

The Caddy Cargo comes with innovative modern technology made to improve your drive. The MQB unlocks access and sharing of the latest driving technology across the Volkswagen range and creates a comfortable driving experience in the Caddy Cargo.

Key features at a glance

12:30

20.0

Local vehicle specifications may differ from model shown

.

Telefon CarPlay

£

 Touchscreen Composition **Audio Radio**

• Electronic Parking Brake & Auto-hold

 Halogen headlights with range control

• Daytime running lights

• Dual sliding rear doors

Multi-function steering wheel

Overhead storage compartment

• App-Connect (optional)

 Park Distance Control with **Rear View Camera** (optional)

• Cruise Control (optional)

Colour options

Solid paint finishes



Candy White

Metallic paint finishes



Cherry Red



Copper Bronze



Mojave Beige

Pearlescent paint finish



Deep Black



Costa Azul



Reflex Silver



Pure Grey



Indium Grey

Technical information

Engine and transmissions

Engine	Caddy Cargo 1.6i 81kW SWB	Caddy Cargo 2.0 TDI 81kW SWB	Caddy Maxi Cargo 2.0 TDI 81kW LWB
Cylinders	4	4	4
Output (kW @ r/min)	81 @ 5800	81 @ 2750 - 4500	81 @ 2750 - 4500
Torque (Nm @ r/min)	152 @ 3850-4100	300 @ 1500-2500	300 @ 1500-2500
CO2 emissions (gkm)**	165	145	145
Transmission			
6-speed manual	Х	Х	Х
Performance			
Acceleration in seconds (0-100 km/h)	12,0	11,6	12,0

Technical **dimensions**






*Values apply to Maxi.

Dimensions			Caddy Cargo	Caddy Cargo Maxi
B1/B2	load compartment width,min./max.	(mm)	1,230/1,614	
H1	ground clearance (measured underneath the engine guard)	(mm)	160	159
H2	loading sill over stationary level	(mm)	586	589
H3/H4/H5	vehicle height/incl. roof railing (optional)/with antenna base (optional)	(mm)	1,819/1,853/1,856	1,823/1,859/1,860
H6	loading height/with floor covering (optional)	(mm)	1,259/1,256	1,264/1,261
L1	load compartment floor length	(mm)	1,797	2,150
W1/W2	approach and departure angle, front/rear	(°)	16.8/ 18.7	16.6/16.1
W3	ramp angle	(°)	14.0	13.0
	side sliding door(s), width x height	(mm)	695 x 1,096	836/1,096
	rear aperture, with wing doors/with tailgate (optional), width x height	(mm)	1,234 x 1,122/1,234 x 1,130	
	load compartment volume	(m³)	3.1	3.7
	minimum turning circle, approx.	(m)	11.4	12.1

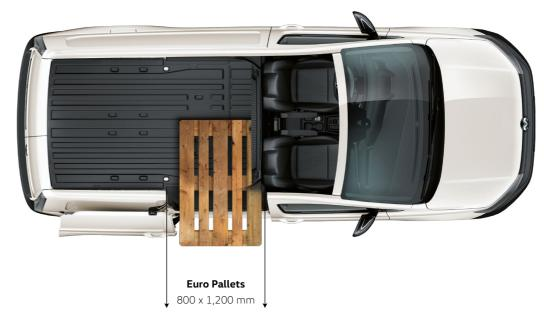
Loading dimensions

The New Caddy Cargo

Dimensions¹ Caddy Cargo Caddy Cargo Maxi Load compartment Volume³ in m³ 3,1 3,7 1,614 1 1,2722 1,614 x 1,275³ Width x height in mm Sliding door Width x height in mm 703 x 1,096 846 x 1,096 Rear window door 1,234 x 1,122 1,234 x 1,122 Width x height in mm Tailgate Width x height in mm 1,234 x 1,130² 1,234 x 1,130 Turning Circle Turning Circle Turning Circle mm mm mm



Wider Maxi sliding door (846 x 1,095 mm) for Caddy Cargo Maxi¹





Caddy Cargo Dimensions in mm²

Caddy Cargo Maxi

Wheels



Standard

16-inch Steel wheel with wheel trim

Seat upholstery



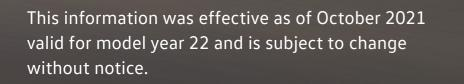
Fabric Seat Upholstery. Double grid pattern

Caddy Service & Maintenance Plans

Volkswagen EasyDrive Vehicle Maintenance Plans	Caddy Cargo 1.6i 81kW SWB	Caddy Cargo 2.0 TDI 81kW SWB	Caddy Maxi Cargo 2.0 TDI 81kW LWB
Maintenance Plan (4-year /60 000 km)	R4 817,00	R4 817,00	R4 817,00
Maintenance Plan (5-year /90 000 km)	R16 008,00	R16 008,00	R16 008,00
Maintenance Plan (5-year /120 000 km)	R29 892,00	R29 892,00	R29 892,00
Maintenance Plan (6-year /150 000 km)	R45 758,00	R45 758,00	R45 758,00
Maintenance Plan (6-year /180 000 km)	R59 358,00	R59 358,00	R59 358,00
Maintenance Plan (7-year /210 000 km)	R74 941,00	R74 941,00	R74 941,00
Maintenance Plan (8-year /240 000 km)	R92 791,00	R92 791,00	R92 791,00
Maintenance Plan (9-year /270 000 km)	R108 658,00	R108 658,00	R108 658,00
Maintenance Plan (10-year /300 000 km)	R126 366,00	R126 366,00	R126 366,00

Volkswagen EasyDrive Vehicle Service Plans	Caddy Cargo 1.6i 81kW SWB	Caddy Cargo 2.0 TDI 81kW SWB	Caddy Maxi Cargo 2.0 TDI 81kW LWB
Service Plan (3-year /60 000 km)	Х	Х	Х
Service Plan (4-year /60 000 km)	R1 973,00	R1 973,00	R1 973,00
Service Plan (5-year /90 000 km)	R8 694,00	R8 694,00	R8 694,00
Service Plan (5-year /120 000 km)	R14 018,00	R14 018,00	R14 018,00
Service Plan (6-year /150 000 km)	R19 323,00	R19 323,00	R19 323,00
Service Plan (6-year /180 000 km)	R25 125,00	R25 125,00	R25 125,00
Service Plan (7-year /210 000 km)	R31 013,00	R31 013,00	R31 013,00
Service Plan (8-year /240 000 km)	R37 911,00	R37 911,00	R37 911,00
Service Plan (9-year /270 000 km)	R43 215,00	R43 215,00	R43 215,00
Service Plan (10-year /300 000 km)	R51 174,00	R51 174,00	R51 174,00





Visit us at vw.co.za ©Volkswagen South Africa

0



Commercial Vehicles



CADDY

Caddy Cargo

0